OFFENDERS IN NEW JERSEY CORRECTIONAL INSTITUTIONS ON JANUARY 3, 2012, BY AGE

The age of the offender is the chronological age as of January 3, 2012.

OFFENDERS IN CORRECTIONAL INSTITUTIONS BY AGE

Age	Tot	al	Male Offe Other Fa		Youth Co	omplex	AD'	ГС	Edna N	Mahan	Halfway I County St. Fra	Jails,
	#	%	#	%	#	%	#	%	#	%	#	%
TOTAL OFFENDERS	23,810	100%	15,407	100%	3,893	100%	713	100%	747	100%	3,050	100%
< 17 Years	1	0%	0	0%	0	0%	0	0%	1	0%	0	0%
17 Years	6	0%	0	0%	6	0%	0	0%	0	0%	0	0%
18-20 Years	630	3%	44	0%	540	14%	7	1%	9	1%	30	1%
21-22 Years	1,443	6%	262	2%	1,014	26%	9	1%	29	4%	129	4%
23-24 Years	1,767	7%	505	3%	1,010	26%	25	4%	54	7%	173	6%
25-27 Years	2,684	11%	1,316	9%	969	25%	32	4%	77	10%	290	10%
28-30 Years	2,604	11%	1,814	12%	322	8%	32	4%	87	12%	349	11%
31-33 Years	2,614	11%	2,082	14%	27	1%	35	5%	74	10%	396	13%
34-36 Years	2,048	9%	1,614	10%	2	0%	50	7%	66	9%	316	10%
37-39 Years	1,877	8%	1,488	10%	0	0%	62	9%	66	9%	261	9%
40-44 Years	2,801	12%	2,187	14%	1	0%	93	13%	87	12%	433	14%
45-49 Years	2,303	10%	1,792	12%	1	0%	121	17%	89	12%	300	10%
50-54 Years	1,485	6%	1,182	8%	0	0%	79	11%	63	8%	161	5%
55-59 Years	734	3%	587	4%	1	0%	64	9%	23	3%	59	2%
60-64 Years	400	2%	315	2%	0	0%	53	7%	10	1%	22	1%
65+ Years	295	1%	219	1%	0	0%	51	7%	12	2%	13	0%
Not Coded	118	0%	0	0%	0	0%	0	0%	0	0%	118	4%

- The median age for adult inmates is 34 years.

- Three percent (3%) of all adult offenders are 20 years of age or younger.

- Thirty-five percent (35%) of all adult offenders are between the ages of 21-30.

- Twenty-eight percent (28%) of all adult offenders are 31 to 39 years of age.

- Thirty-four percent (34%) of all adult offenders are 40 years of age and older.

Prison Complex Offenders By Age

Institution	Total	< 17 Years	17 Years	18-20 Years	21-22 Years	23-24 Years	25-27 Years	28-30 Years	31-33 Years	34-36 Years	37-39 Years	40-44 Years	45-49 Years	50-54 Years	55-59 Years	60-64 Years	65+ Years	Unspec
Bayside	1,177	0	0	1	22	38	127	164	206	139	121	148	100	65	23	16	7	0
Main	100%	0%	0%	0%	2%	3%	11%	14%	18%	12%	10%	13%	8%	6%	2%	1%	1%	0%
Bayside	693	0	0	2	12	22	47	56	77	82	75	123	103	61	19	13	1	0
Farm	100%	0%	0%	0%	2%	3%	7%	8%	11%	12%	11%	18%	15%	9%	3%	2%	0%	0%
Bayside	317	0	0	1	6	15	34	42	44	28	35	42	42	20	7	1	0	0
Ancora	100%	0%	0%	0%	2%	5%	11%	13%	14%	9%	11%	13%	13%	6%	2%	0%	0%	0%
Bayside Total	2,187	0	0	4	40	75	208	262	327	249	231	313	245	146	49	30	8	0
	100%	0%	0%	0%	2%	3%	10%	12%	15%	11%	11%	14%	11%	7%	2%	1%	0%	0%
CRAF	278	0	0	0	1	6	24	40	38	28	23	37	29	31	12	6	3	0
Jones Farm	100%	0%	0%	0%	0%	2%	9%	14%	14%	10%	8%	13%	10%	11%	4%	2%	1%	0%
CRAF	639	0	0	10	14	25	70	87	103	66	56	82	61	49	10	2	4	0
Reception	100%	0%	0%	2%	2%	4%	11%	14%	16%	10%	9%	13%	10%	8%	2%	0%	1%	0%
CRAF Total	917	0	0	10	15	31	94	127	141	94	79	119	90	80	22	8	7	0
	100%	0%	0%	1%	2%	3%	10%	14%	15%	10%	9%	13%	10%	9%	2%	1%	1%	0%
East Jersey	1,364	0	0	0	10	25	70	128	148	154	135	196	175	151	88	41	43	0
Main	100%	0%	0%	0%	1%	2%	5%	9%	11%	11%	10%	14%	13%	11%	6%	3%	3%	0%
East Jersey	113	0	0	0	0	0	5	12	26	13	10	16	15	12	2	2	0	0
Camp	100%	0%	0%	0%	0%	0%	4%	11%	23%	12%	9%	14%	13%	11%	2%	2%	0%	0%
East Jersey	1,477	0	0	0	10	25	75	140	174	167	145	212	190	163	90	43	43	0
Total	1,477	0%	0%	0%	1%	2%	5%	9%	12%	11%	10%	14%	13%	11%		3%	3%	

Prison Complex Offenders By Age

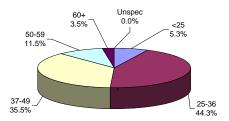
Institution	Total	< 17 Years	17 Years	18-20 Years	21-22 Years	23-24 Years	25-27 Years	28-30 Years	31-33 Years	34-36 Years	37-39 Years	40-44 Years	45-49 Years	50-54 Years	55-59 Years	60-64 Years	65+ Years	Unspec
							10					101						
Midstate	690 100%	0 0%	0 0%	0 0%	3 0%	12 2%	48 7%	62 9%	86 12%	70 10%	-	131 19%	99 14%	67 10%	29 4%	12 2%	9 1%	
NJ State Prison	27	0	0	0	3	4	6	3	3	2	1	2	0	3	0	0	0	
Ad Seg Female	100%	0%	0%	0%	11%	15%	22%	11%	11%	7%	4%	7%	0%	11%	0%	0%	0%	0%
NJ State Prison	1,922	0	0	3	50	77	155	170	184	189		289		159		62	54	
Main	100%	0%	0%	0%	3%	4%	8%	9%	9%	10%	10%	15%	13%	8%	5%	3%	3%	0%
NJ State Prison	1,949	0	0	3	53	81	161	173	187	191	195	291	245	162	91	62	54	0
Total	100%	0%	0%	0%	3%	4%	8%	9%	10%	10%	10%	15%	13%	8%	5%	3%	3%	0%
Northern	1,918	0	0	14	35	58	167	209	296	195	184	279	210	135	76	37	23	0
Main	100%	0%	0%	1%	2%	3%	9%	11%	15%	10%		15%	11%	7%	4%	2%	1%	
Northern	556	0	0	2	25	48	84	85	76	65	43	60	34	18	12	4	0	0
Ad Seg Male	100%	0%	0%	0%	4%	9%	15%	15%	14%	12%	8%	11%	6%	3%	2%	1%	0%	0%
Northern Total	2,474	0	0	16	60	106	251	294	372	260	227	339	244	153	88	41	23	0
	100%	0%	0%	1%	2%	4%	10%	12%	15%	11%	9%	14%	10%	6%	4%	2%	1%	0%
Southern	2,337	0	0	1	18	61	199	330	364	280	247	351	272	137	44	28	5	0
	100%	0%	0%	0%	1%	3%	9%	14%	16%	12%	11%	15%	12%	6%	2%	1%	0%	0%
South Woods	3,376	0	0	10	63	114	280	426	431	303	302	431	407	274	174	91	70	0
	100%	0%	0%	0%	2%	3%	8%	13%	13%	9%	9%	13%	12%	8%	5%	3%	2%	0%
Subtotal	15,407	0	0	44	262	505	1,316	1,814	2,082	1,614	1,488	2,187	1,792	1,182	587	315	219	0
Male Offenders in Other Facilities	100%	0%	0%	0%	2%	3%	9%	12%	14%			14%		8%	4%	2%	1%	0%

Prison Complex Offenders By Age

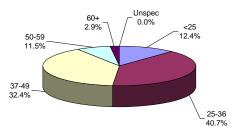
Institution	Total	< 17 Years	17 Years	18-20 Years	21-22 Years	23-24 Years	25-27 Years	28-30 Years	31-33 Years	34-36 Years	37-39 Years	40-44 Years	45-49 Years	50-54 Years	55-59 Years	60-64 Years	65+ Years	Unspec
ADTC	713	0	0	7	9	25	32	32	35	50	62	93	121	79	64	53	51	0
	100%	0%	0%	1%	1%	4%	4%	4%	5%	7%	9%	13%	17%	11%	9%	7%	7%	0%
Subtotal	16,120	0	0	51	271	530	1,348	1,846	2,117	1,664	1,550	2,280	1,913	1,261	651	368	270	0
	100%	0%	0%	0%	2%	3%	8%	11%	13%	10%	10%	14%	12%	8%	4%	2%	2%	0%
Mahan - Female	747	1	0	9	29	54	77	87	74	66	66	87	89	63	23	10	12	0
Prison	100%	0%	0%	1%	4%	7%	10%	12%	10%	9%	9%	12%	12%	8%	3%	1%	2%	0%
Total Prison	16,867	1	0	60	300	584	1,425	1,933	2,191	1,730	1,616	2,367	2,002	1,324	674	378	282	0
Complex	100%	0%	0%	0%	2%	3%	8%	11%	13%	10%	10%	14%	12%	8%	4%	2%	2%	0%

ADTC

MALE OFFENDERS IN OTHER FACILITIES



FEMALE OFFENDERS



The median age at ADTC is 45 years.

Thirty-five percent (35%) of the ADTC offenders are 50 years of age or older. This may be compared with 15% of Male Offenders in Other Facilities and 14.4% of female (Edna Mahan) offenders.

The median age for Male Offenders in Other Facilities is 37 years.

Forty-four percent (44%) of Male Offenders in Other Facilities are age 25 to 36 (ADTC excluded). The median age for female inmates (Edna Mahan) is 36 years.

Forty-one percent (41%) of the women at Edna Mahan are age 25 to 36.

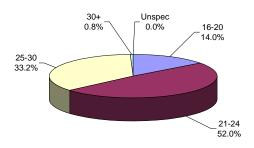
Youth Complex Offenders By Age

Institution	Total	< 17 Years	17 Years	18-20 Years	21-22 Years	23-24 Years	25-27 Years	28-30 Years	31-33 Years	34-36 Years	37-39 Years	40-44 Years	45-49 Years	50-54 Years	55-59 Years	60-64 Years	65+ Years	Unspec
Garden State	1,801	0	3	226	434	457	486	176	15	2	0	0	1	0	1	0	0	0
	100%	0%	0%	13%	24%	25%	27%	10%	1%	0%	0%	0%	0%	0%	0%	0%	0%	0%
Mountainview	1,054	0	3	184	322	268	215	58	3	0	0	1	0	0	0	0	0	0
	100%	0%	0%	17%	31%	25%	20%	6%	0%	0%	0%	0%	0%	0%	0%	0%	0%	0%
Wagner	609	0	0	59	151	165	164	64	6	0	0	0	0	0	0	0	0	0
Main	100%	0%	0%	10%	25%		27%	11%	1%			0%	0%	•	-			
Wagner	290	0	0	58	85	83	56	7	1	0	0	0	0	0	0	0	0	0
Ad Seg	100%	0%	0%	20%	29%	29%	19%	2%	0%	0%	0%	0%	0%	0%	0%	0%	0%	0%
Wagner	139	0	0	13	22	37	48	17	2	0	0	0	0	0	0	0	0	0
Minimum Units	100%	0%	0%	9%	16%	27%	35%	12%	1%	0%	0%	0%	0%	0%	0%	0%	0%	0%
Wagner	1,038	0	0	130	258	285	268	88	9	0	0	0	0	0	0	0	0	0
Total	100%	0%	0%	13%			26%	8%				0%		-				_
Total Youth Complex	3,893		6	540			-			2	0	1	1	0	1	0	-	0
	100%	0%	0%	14%	26%	26%	25%	8%	1%	0%	0%	0%	0%	0%	0%	0%	0%	0%

Institution	Total	< 17 Years	17 Years	18-20 Years	21-22 Years	23-24 Years	25-27 Years	28-30 Years	31-33 Years	34-36 Years	37-39 Years	40-44 Years	45-49 Years	50-54 Years	55-59 Years	60-64 Years	65+ Years	Unspec
Central Medical Unit	8	0	0	0	0	0	0	2	0	1	0	2	0	2	0	0	1	0
	100%	0%	0%	0%	0%	0%	0%	25%	0%	13%	0%	25%	0%	25%	0%	0%	13%	0%
County Jail	178	0	0	2	6	3	18	6	6	4	6	5	2	1	1	0	0	118
	100%	0%	0%	1%	3%	2%	10%	3%	3%	2%	3%	3%	1%	1%	1%	0%	0%	66%
Halfway House	2,864	0	0	28	123	170	272	341	390	311	255	426	298	158	58	22	12	0
	100%		-			6%		12%										
Total Halfway Houses, County Jails,	3,050	0	0	30	129	173	290	349	396	316	261	433	300	161	59	22	13	118
St. Francis	100%	0%	0%	1%	4%	6%	10%	11%	13%	10%	9%	14%	10%	5%	2%	1%	0%	4%

Offenders In Halfway Houses, County Jails, and St. Francis By Age

YOUTH COMPLEX

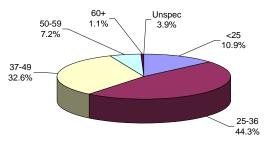


The median age for the youth complex is 23 years.

Eighty-five percent (85%) of all youth complex inmates are between the ages of 21 and 30.

Sixty-six percent (66%) are less than 25 years of age.

HALFWAY HOUSES, COUNTY JAILS, ST. FRANCIS



The median age for offenders in Halfway Houses, County Jails, and St. Francis is 34 years.

The median age for offenders housed in county jails is 28 years; while offenders in halfway houses have a median age of 34 years.